
Powerscreen® Chieftain 1400

2 Deck Incline Screen

Specification - Rev 4. 06/06/2011









Specification - Rev 4. 06/06/2011

Specification

		14ft Hopper (with grid) wheel	14ft Hopper (with grid) track
Total weight		22,000kg (48,502lbs)	24,900kg (54,895lbs)
Transport	Length	16.95m (55' 7")	15.4m (50' 6")
	Width	2.75m (9' 0'')	2.75m (9' 0")
	Height	3.9m (12' 8")	3.2m (10' 6")
Working	Length	17.9m (58' 9")	16.4m (53' 9")
	Width	16.21m (53' 2")	16.2m (53' 2")
	Height	5.33m (17' 6")	4.8m (15' 7")
Screenunit		3.3m x 1.5m (11' x 5')	3.3m x 1.5m (11' x 5')
Powerunit		Diesel / Hydraulic	Diesel / Hydraulic
Plant Colour		RAL 5021	RAL 5021

Features & Benefits

- § High capacity up to 400 tph (depending on feed size, mesh size & material type)
- § Maximum feed size 150mm
- § Engine protection shutdown system
- § Powerunit featuring a transverse engine arrangement to aid access & serviceability
- § Heavy duty single shaft incline screenbox with adjustable stroke, angle & speed
- § Hydraulic screen tensioning (optional)
- § Screen mesh access system for quicker mesh changes
- § Maximum mobility with heavy duty, low ground pressure crawler tracks
- § Removable heavy duty pendant remote control system
- § Quick set up time
- § High performance hydraulic system cast iron pumps & motors complete with hydraulic cooler
- § Angle adjustable tipping grid with radio control double acting tipping grid rams
- § Low profile double deck vibrating grid option with radio remote control tipping grid rams, angle adjustable & fully riveted construction
- **§** Hydraulically folding conveyors for transport
- § Fines conveyor drop down facility to aid bottom deck mesh access

Applications

Aggregate		Recycling	M	Mining	
§	Sand & gravel	§ Top soil	§	Processed ores	
§	Blasted rock	§ C&D waste	§	Processed minerals	
§	River rock	§ Composted materials			
		§ Wood by-products			
		§ Overburden			
		§ Foundry waste			

Abbreviations: T=Track, W=Wheel, Std= Standard, Hyd= Hydraulic, W/O= Without, C/W= Complete with

EXT= Extended, DDVG= Double deck vibrating grid, Inc= Including, Aux= Auxiliary,

Conv= Conveyor



Specification - Rev 4. 06/06/2011

Hopper & Grid

Target area: 4.85m (15' 10") long x 1.85m (6') wide

Grid aperture: 102mm (4")

Hopper capacity: 7.5m³ (9.8 cu. yd.)

Adjustable angle tipping grid with integral loading

and wing plates

Feed in height: 3.3m (10' 10") with grid


Feed Conveyor

1050mm (42") wide feed conveyor with direct drive system & hydraulic variable speed control

4.11m (13' 5") drum centres

320mm (13") drum diameter (drive)

350mm (14") drum diameter (tail)



Main Conveyor

1050mm (42") 3 ply plain belt

10.17m (33' 4") drum centres

286mm (11") drum diameter (drive)

270mm (10") drum diameter (tail)

Hydraulically adjustable conveyor, fully skirted & $\,$

sealed

Fixed speed control

Screenbox

3.3m x 1.5m (11' x 5') 2 deck incline screen Highly aggressive screen drive Grease filled 4 bearing screenbox

3.52m x 1.55m (11' 6" x 5' 1") top deck 3.41m x 1.55m (11' 2" x 5' 1") bottom deck

Hydraulic screen angle adjustment 15° - 18° Combination side & end tensioned top deck End tensioned bottom deck

Galvanised maintenance platforms on both sides of screen

Hydraulic screen tensioning on bottom deck Quick release wedge screen tensioning system for side tensioned section (top deck)









Specification - Rev 4. 06/06/2011


Finesize - Tail Conveyor

1200mm (48") wide 3 ply plain belt 5.9m (19' 4") drum centres 286mm (11") drum diameter (drive) 270mm (10") drum diameter (tail)

3.91m (12' 10") stockpile height (to drum centre) T 89m³ (116 cu. yd.) stockpile volume

4.18m (13' 9") stockpile height (to drum centre) W 109m³ (143 cu. yd.) stockpile volume

Fixed speed Hydraulically folding Chevron belt as option Fixed angle: 24°



Midsize & Oversize Side Conveyors

650mm (26") wide 3 ply chevron belt 9.07m (29' 8") drum centres 286mm (11") drum diameter (drive) 270mm (10") drum diameter (tail)

4.49m (14' 9") stockpile height (to drum centre) T 135m³ (177 cu. yd.) stockpile volume

4.76m (15' 7") stockpile height (to drum centre) W 161m³ (211 cu. yd.) stockpile volume

Variable speed control on each conveyor Hydraulic folding Fixed angle: 24°







Specification - Rev 4. 06/06/2011

Powerunit & Hydraulics

Engine:

CAT 4.4 (TIER 3) 4 cylinder diesel

Performance:

83 kW (111.3hp) @ 2200rpm

Tank Capacities:

Fuel: 336 L (88 US Gal) Hydraulic oil: 564 L (149 US Gal)

Pumps:

Flywheel pump: Cast iron tandem pump 32cc/rev PTO pump: Cast iron tandem pump 23cc/rev

Motors:

Belt feeder: 160cc/rev

Main conveyor: Cast iron 630cc/rev
Tail conveyor: Cast iron 500cc/rev
Side conveyors: Cast iron 400cc/rev
Screen motor: Cast iron 59cc/rev

Optional apron feeder: 400cc/rev

Optional Diesel engine:

Deutz 2013, 125 kW (168hp) @ 2200rpm



Crawler Track Data

Track width: 500mm

Output torque: 24,900 Nm

Gradability degrees: 24.9°

Gearbox ratio: 1:154

Hydraulic motor: 50cc/rev

Approximate speed: 0.9kph (0.56mph)

Total flow per track: 72.6 Lpm





Powerscreen[®] Chieftain 1400 Options



Specification - Rev 4. 06/06/2011

Vibrating Grid

Target area:

2.96m (9' 8") long x 2.11m (6' 11") wide

Working angle: 5° - 20° (adjustable)

Tip angle: 45° max Motor: 59cc/rev

Circuit: Coupled to main conveyor circuit

Feed in height: 3.59m (11' 9") with grid Feed in height: 3.38m (11' 1") with out grid

Transport height: 3.42m (11' 3") Track Transport height: 4.08m (13' 5") Wheel

Total weight: 28,960kg (63,846lbs) Track Total weight: 26,000kg (57,320lbs) Wheel



Dual Power

Dual Power System:

2 of electric motors: 30 kW (40hp) & 30 kW (40hp)

Diesel engine

Integrated control system

This controls either diesel-hydraulic or electric-hydraulic functions



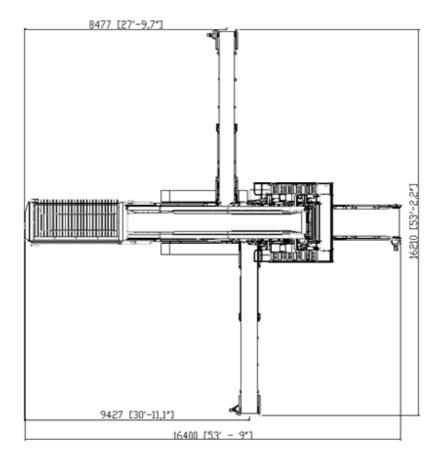
Other Options

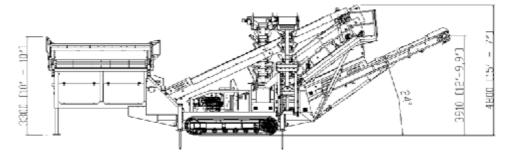
Different coloured machine
Auto lubrication system
Radio controlled tracking
Quick release wedge screen tensioning
(side tension only)
Extra coupling facility
Full dust suppression
Roll-in bogie / TUV
Washing version











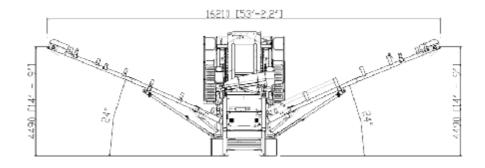
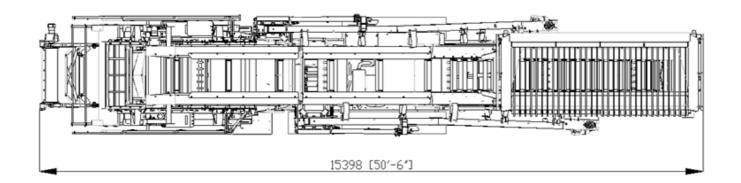
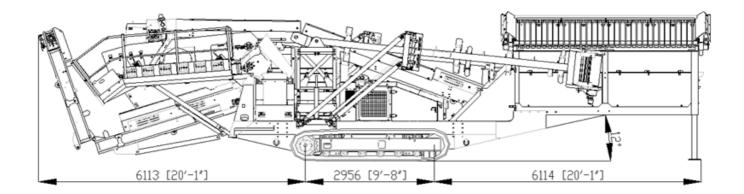


Figure 1: Chieftain 1400 2 Deck Track
Working Position









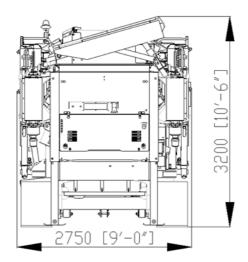
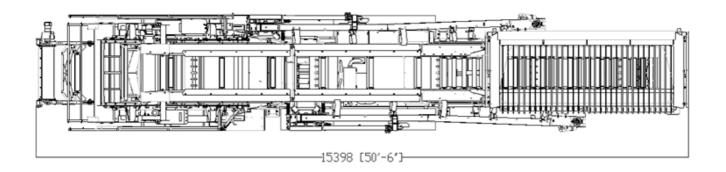
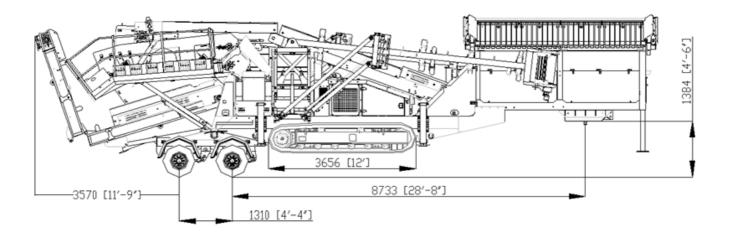


Figure 2: Chieftain 1400 2 Deck Track
Transport Position









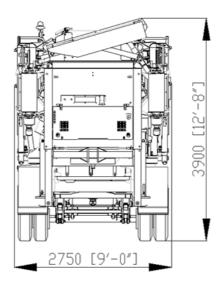
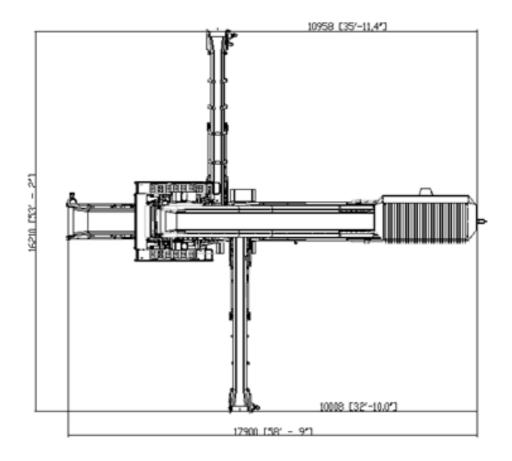
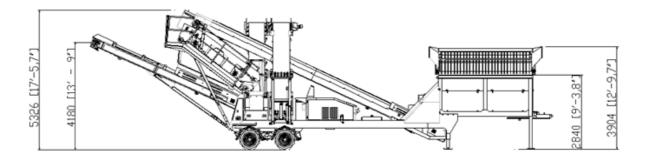


Figure 3: Chieftain 1400 2 Deck Track Roll-in Bogie









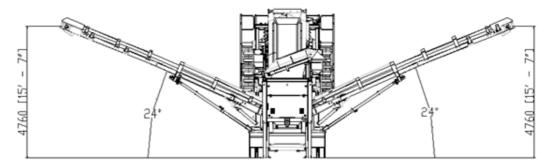
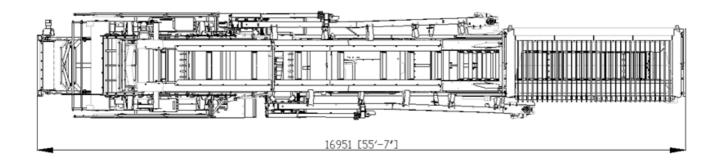
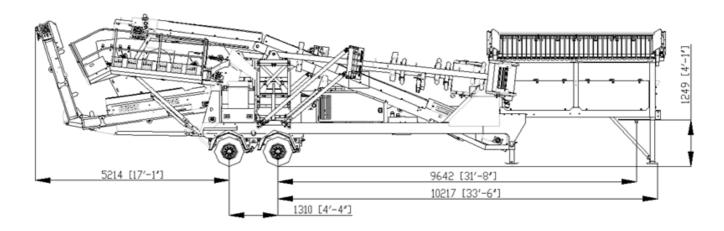


Figure 4: Chieftain 1400 2 Deck Wheel Working Position









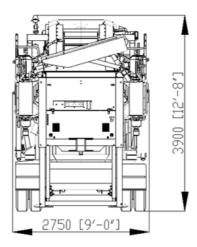


Figure 5: Chieftain 1400 2 Deck Wheel Transport Position





Specification - Rev 4. 06/06/2011

Powerscreen equipment complies with CE requirements.

Please consult Powerscreen if you have any other specific requirements in respect of guarding, noise or vibration levels, dust emissions, or any other factors relevant to health and safety measures or environmental protection needs. On receipt of specific requests, we will endeavour to ascertain the need for additional equipment and, if appropriate, quote extra to contract prices.

All reasonable steps have been taken to ensure the accuracy of this publication, however due to a policy of continual product development we reserve the right to change specifications without notice.

It is the importers' responsibility to check that all equipment supplied complies with local legislation regulatory requirements.

Plant performance figures given in this brochure are for illustration purposes only and will vary depending upon various factors, including feed material gradings and characteristics. Information relating to capacity or performance contained within this publication is not intended to be, nor will be, legally binding.

Terex GB Ltd. 200 Coalisland Road Dungannon Co. Tyrone Northern Ireland BT71 4DR

Tel: +44(0) 28 8774 0701 Fax: +44(0) 28 8774 6569

E-Mail: <u>sales@powerscreen.com</u> Web: <u>www.powerscreen.com</u>

Terex is a registered trademark of Terex Corporation in the United States of America and many other countries. Powerscreen is a registered trademark of Terex GB Ltd in the United States of America and many other countries.

Copyright Terex Corporation 2011.

